

PROTEA APPLICATION SHEET: **Emissions Monitoring Server**





Data Collection and Reporting

For Emissions and Industrial Process Applications

The continuous logging, reporting and assessment of data is required by plant operators to identify trends, react to changes or to ensure compliance with environmental permits. Protea's atmoStation is a complete online data acquisition and handling (DAHS) hub containing a wide range of data collection protocols and can be supplied running certified emissions reporting software.

atmoStation provides a complete historical log of data to meet the needs of operators or any local inspections. High quality displays of real-time data can be configured to be as simple or as detailed as needed, featuring multi-windows and resizable graphs and charts. Historical data from commissioning onwards is accessible via the trend and reporting facilities.

Unlimited sensor readings can be inputted at 1 second internals. Any instrument with a digital or analogue output signal can be integrated.

Emissions Reporting

atmoStation can be provided with two software options, depending if the application requires certified emissions reporting software or not.

Protea's atmosFIR CEM Data Collection (AC-DC) Emissions Reporting software has been developed to the high standards required by continuous emissions monitoring standards, certificates and directives including MCERTS, the IED regulations for power plants (Directive 2001/80/EC) and waste incinerators (Directive 2000/76/EC), European Standard EN 14181, US EPA and Environmental Permitting (EP) regulations (Part A and Part B). AC-DC also meets the requirements of EN 17255 Data acquisition and handling systems.

If certified emissions reporting is not required, then ProDAHS software can be run on atmoStation, which does not include the MCERT-compliant aspects such as QAL3 control charts and auditing. ProDAHS still provides the full capabilities of data collection and reporting as AC-DC.

atmoStation can record critical plant data such as gas, dust, flow, temperature and pressure from both Protea and 3rd party instruments. Status and alarm events can be read and acted on.

The operator can select and export data for any time periods in real-time whilst the CEM is operating. Configurable reports can be built for local inspectors and Environment Agency needs in the required formats. User interaction can be as simple as generating regular reports, or advanced users can configure bespoke reports when needed.





Emissions and Metrology Data Acquisition and Reporting system:

- * Emissions, Ambient Air, Meteorological and Process Data
- * ProDAHS or AC-DC (MCERTS Certified) Reporting software
- * Ethernet / Serial / USB / Analog / Digital inputs
- * Wide range of protocols Modbus/Profibus/OPC
- * Configurable reports ready for print
- * Real-time graphs and charts
- * Span gas delivery to CEMs
- * Incineration (Chemical/Clinical/Municipal)
- * Power (Gas/Coal/Oil/Biomass)
- * Cement Works
- * Chemical industry
- * Petrochemical
- * Pharmaceuticals
- * Refining
- *** Gas Turbines**





Data can be displayed as raw data, in a number of different measurement units, or data corrected to reporting conditions, with or without QAL2 calibration functions, can be shown. Dynamic timeweighted average data can be displayed, such as 1min, 30min, 1hr, Daily, Weekly and Monthly averages. Configurable Partial Averaging can be used to alert users of impending breaches giving operators time to make plant adjustments before ELVs are breached.

EN 14181 Compliance

The requirements of EN 14181 are met with management tools for the on-going quality assurance of the CEM data. QAL 1 data can be entered into the system to provide the settings needed to determine maximum allowable drift limits – as the CEM supplier Protea will set all of the parameters relating to the analyser for the user. QAL3 implementation via control charts and warnings is comprehensive.

All data can also be exported in a variety of formats for external examination and processing. This can assist with maximising plant efficiencies and diagnosing potential problems with the plant processes. Reports access data immediately on its creation to provide the most upto-date measurement and system statuses. The MCERTS reports come in PDF format with our official MCERTS Watermark ensuring that all data reported has been processed as per the standard.

Quality Assurance of atmosFIR CEM with AC-DC Emissions Reporting Software

QAL1 Data	
QAL2 Tests	v
QAL2 Calibration Functions	
AST Tests	~
QAL3 Tests	
QAL3 Control Charts	V
Uncertainty	 Image: A set of the set of the

Zero and Span Gas Module

- * Up to 7 gas span check inc. system zero
- * 1 barg input
- * Span gas pressure alarm
- * Check gas delivery to analyser or to probe
- * Regular sequence or manual control



> Figure 1: Charts displaying trends for CEM and external sensors, in re-sizeable graphs and windows.



Figure 2: Protea's span gas control module can be provided with atmoStation to control automated span gas checks as per QAL3 requirements

sales@protea.ltd.uk

www.protea.ltd.uk



Г



Software Features				
Displays and Trends	 Selectable Raw, Validated and Adjusted readings Block, Rolling and Partial averages Trend and Bar charts Data grid displays for averaged data Error and Event logs 			
Units	• ppm, mg/m3, mg/Nm3, Kg/hr, %, m/s and mass emissions in Kg/hr			
Warning	 On screen warnings Email, SMS / Text message Plant wide audible sirens or physical warning lights 			
EN 14181 QAL1 and QAL2 (AC-DC only)	QAL1 data entry QAL 2 Calibration Functions Uncertainty			
EN 14181 QAL3 (AC-DC only)	CUSUM Drift CUSUM Precision Shewhart Exponentially Weighted Moving Average (EWMA)			
Reports	User Configurable Averaged Data Report LPCD Reports: Form Air 2, 3, 6, 11 WID Reports System Configuration Report			
Data	 Modbus Serial Modbus TCP/IP ProfiBUS ProfiNET FieldBUS, ODBC OPC Analogue signals CSV evrout and others on request 			
Export	CSV export and others on request PDF or Excel Back-up to plant Server or NAS			



Hardware Features

Processor	Intel Core i3-6100TE 2.70GHz CPU
Memory	8GB DDR4 2133MHZ 288-pin DIMM Memory
Storage	 2 x 2.5" SSD Samsung Evo 860 Series 250GB RAID Array Hot-swappable, Lockable
OS	Windows 10 IoT Enterprise, LTSB, Multilanguage
Serial	• 6 x COM –RS485/RS232
USB	• 12 x USB
Ethernet	• 3 x Gigabit Ethernet
Wireless	 Cellular router option with WiFi, 802.11/b/g/n 2 x 10/100 MB LAN (2 x LAN) 2 x SIM/R-UIM interface - Dual SIM for back-up between networks
Analogue	64-ch, 16-bit, Analog Input
Digital	128 Channel Isolated Digital I/O
Interface	• 1U keyboard and trackerball (w/ 17" monitor option)
Span Gas Module	 Rack module for check gas input 7 gas input 1 barg input Direct or Probe span gas

Figure 3: Wide range of connectivity and communications as standard - 3x Ethernet, 6x Serial, 12x USB, 64-ch AIO, 128-ch DIO as standard



Figure 4: Hot-swappable SSD drives allow for simple replacement or back-up





Set-up, Support and Benefits

Set-Up Simplicity

With atmoStation and data reporting software from Protea, the full emissions reporting system is set-up and configured before shipment to site. As analyser manufacturers, Protea are well placed to optimise the data collection parameters and ensure that the data is logged correctly and the reports are fit for purpose during any Site Acceptance Test process. There is minimum on-site set-up, configuring inputs from various analysers and sensors. Protea provides the complete solution.

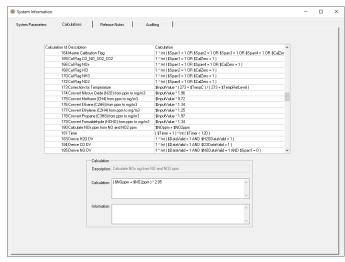


Figure 5: Calculations set-up by Protea during CEM acceptance. Can be added, checked and changed to give unlimited options for data processing and presentation.

A1 Kiln		~	Trigge	r	~ T	o: 14/03/2	20 00:00 👻	🗹 Show	Latest	2
Select Mea	sure	~	Select	Average	~ From	n: 11/03/2	• 00:00	Auto	Refresh	
Date & Time		Event Type	Cluster N	lame		Measure			Averag	eKey /
12/03/2020 19	3:21:00+00:0	Trigger	A1 Kiln			FTIR Instrument Status		1Min		
12/03/2020 11	:26:00+00:0	Trigger	A1 Kiln			FTIR Instru	ument Status		1Min	
12/03/2020 10):58:00+00:0	Trigger	A1 Kiln			FTIR Instru	ument Status		1Min	
12/03/2020 10):28:00+00:0		A1 Kiln				ument Status		1Min	
12/03/2020 10):27:00+00:0	Trigger	A1 Kiln		02		None			
12/03/2020 10):03:00+00:0	Trigger	A1 Kiln		FTIR Instrument Status		1Min			
12/03/2020 10):01:00+00:0	Trigger	A1 Kiln		FTIR Instrument Status		1Min			
12/03/2020 09	3:59:00+00:0	Trigger	A1 Kiln		02		None			
12/03/2020 09	9:56:00+00:0	Trigger	A1 Kiln 02				None			
12/03/2020 09	3:53:00+00:0	Trigger	A1 Kiln			FTIR Instrument Status		1Min		
12/03/2020 09	3:51:10+00:0	Trigger	A1 Kiln			02		None		
12/03/2020 09	3:47:00+00:0	Trigger	A1 Kiln			FTIR Instrument Status		1Min		
<										>
Event Time:	12/03/20	09:56:00	Type:	Trigger	Log Id:	167	End Tir	ne: 12/03/2	020 09:	59:0
Cluster:	A1 Kiln		Average:	None		Status Id: 0	/	Active		
Measure:	¢ 02			Requires	Acknowledgeme	nt 🗌	Acknowle	dged		
Notes	Plant Mode	On			^					

Figure 6: Detailed event log for CEM and Plant status and alarms.

Combined Support – CEM + DAHS

Protea can provide support for the atmoStation alongside any CEM analyser hardware, meaning the customer has a single source of support for hardware and reporting software. Protea are best placed to ensure the entire emissions system is fit-for-purpose, being able to make changes to the analyser and the reporting software as and when needed e.g. range changes.

Maintenance contracts for AC-DC are provided as add-ons to the service contracts for the CEM, so costs can be reduced in terms of separate call out charges.

Facilitating remote access to the atmoStation system is standard practice, and Protea can provide permanent 4G router connection to the reporting system to help support the application.



Figure 7: Protea offers complete support for CEM and DAHS direct or through our Distributors

Protea Distribution

Protea operate a worldwide distributor and customer support network guaranteeing that our customers receive outstanding support both before and after sale. All our distributors have factory trained service engineers to support our products.

Supplier:



This Datasheet is a guide to the product and Protea Ltd reserve the right to modify the product without notification.

sales@protea.ltd.uk

www.protea.ltd.uk



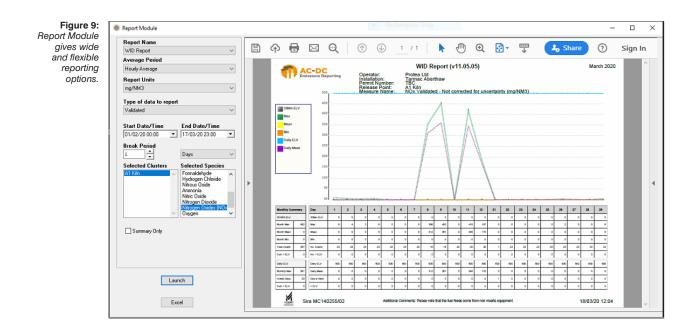


Figure 4: Dynamic time-weighted average tables.

	٠ –		×	Curre
	I	A1		A1 Kiln
		Kiln		Species
				CH4
				СО
	Events	Plant Mode		CO2
				Ethane
		Alert Status		Ethylene
				Formald
		Instr. Mode		HCI
	QAL 3			N20
	\land	Cal Status		NH3
	0			NO
	0	Fuel N Scheme o		NO2
	2	n		NOx
				Propane
				SO2
				H2O
gle for	\downarrow			02

Current Values			-	
A1 Kiln Adjusted Default Units				
Species	Units	1 Min	1Hour	Daily Aver
CH4	ppm	5.08	4.82	1.15
со	mg/NM3	379.36	164.11	32.59
CO2	%	9.14	10.72	3.38
Ethane	ppm	3.52	5.47	0.33
Ethylene	ppm	2.31	2.07	0.00
Formald	ppm	1.65	2.56	0.04
нсі	mg/NM3	6.47	6.17	0.00
N2O	ppm	0.69	0.11	0.00
NH3	ppm	15.24	62.69	4.14
NO	ppm	48.10	23.86	39.22
NO2	ppm	0.31	0.00	0.64
NOx	ppm	48.41	23.47	39.24
Propane	ppm	1.17	0.91	0.06
SO2	mg/NM3 🔫	39.97	0.00	21.73
H2O	%	7.71	14.76	3.15
02	% (Wet)	11.89	8.94	15.44

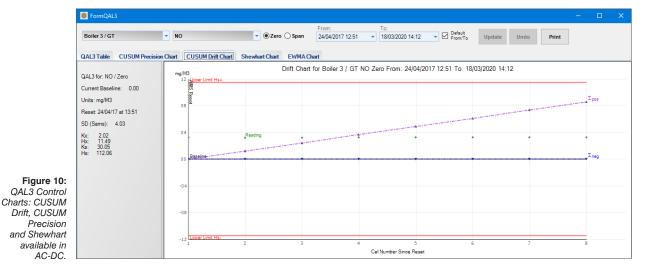
Figure 8: Simple Single Button Control Panel for all software functions.





PROTEA APPLICATION SHEET: **Emissions Monitoring Server**





A1 Kiln: Live Data × Adjusted V Show Limits V Span Settings A1 Kiln Ave: 1 Min
 AT Edu
 Ave

 Species
 Unit
 Sold
 Visit

 Crit
 gpm
 Visit
 Sold
 Visit

 CO
 gpm
 Visit
 Sold
 Visit

 CO
 gpm
 Visit
 Sold
 Visit

 Ethere
 gpm
 Visit
 Sold
 Visit
 A1 Kiln: Live Data A1 Kiln Ave: ppm ppm ppm Value Val Lt 5.08 VV 379.36 VV 15.24 VV ng/NM3 V 48.10 V 0.31 V 48.41 V 1.17 V 10.44 V 7.71 V 11.89 V 5000 CH4 ppm ppm ppm 9.14 VV 3.52 VV 02 Ethane 3.52 VV 2.31 VV 2.96 VV 6.47 VV 1.81 VV 15.24 VV Ethylene ppm mg/NM3 % (We mg/NM3 Span mg/NM3 uit Units Show All Hide All 48.10 0.31 🗹 🗸 48.41 🗹 🗸 1.17 🗸 🗸 ppm ropane 10.44 VV 7.71 VV 11.89 VV % (Wet) 🗸 Span Default Units Show All Hide All Figure 11: Various and flexible chart display options.

www.protea.ltd.uk

sales@protea.ltd.uk